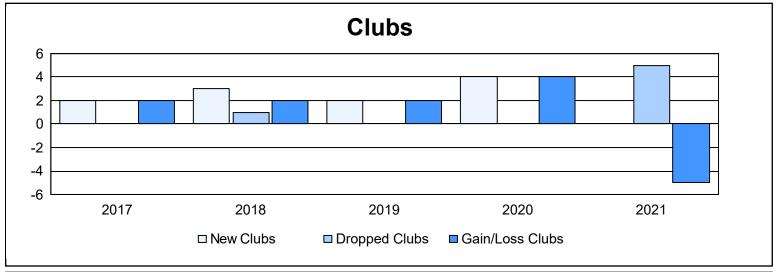
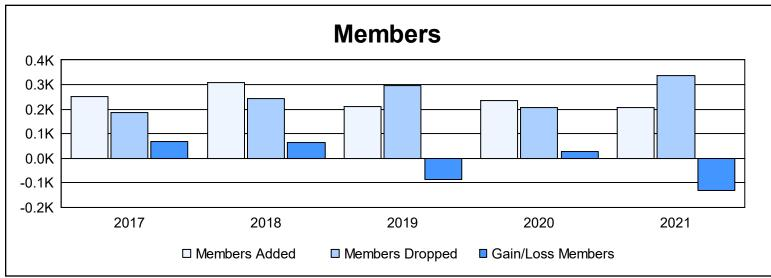
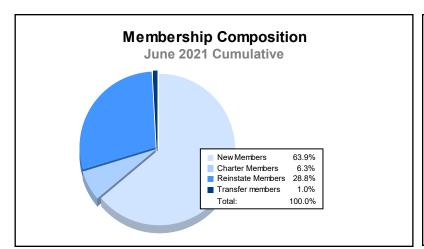
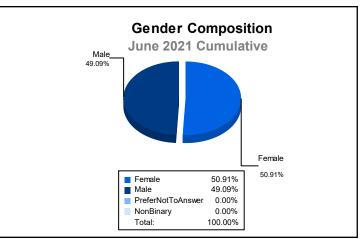
District LD 5 As of June 2021 Cumulative

Year	New Clubs	Dropped Clubs	Gain/ Loss Clubs	New Members	Charter Members	Reinstate Members	Transfer Members	Total Member Added	Total Members Dropped	Gain/ Loss Members
2016-2017	2	0	2	188	46	7	12	253	185	68
2017-2018	3	1	2	191	102	7	8	308	244	64
2018-2019	2	0	2	139	51	10	11	211	298	-87
2019-2020	4	0	4	107	94	12	21	234	208	26
2020-2021	0	5	-5	133	13	60	2	208	338	-130
Average	2	1	1	152	61	19	11	243	255	-12









MBR0065 Page 2 of 2 5/10/2022 2:53:52AM